

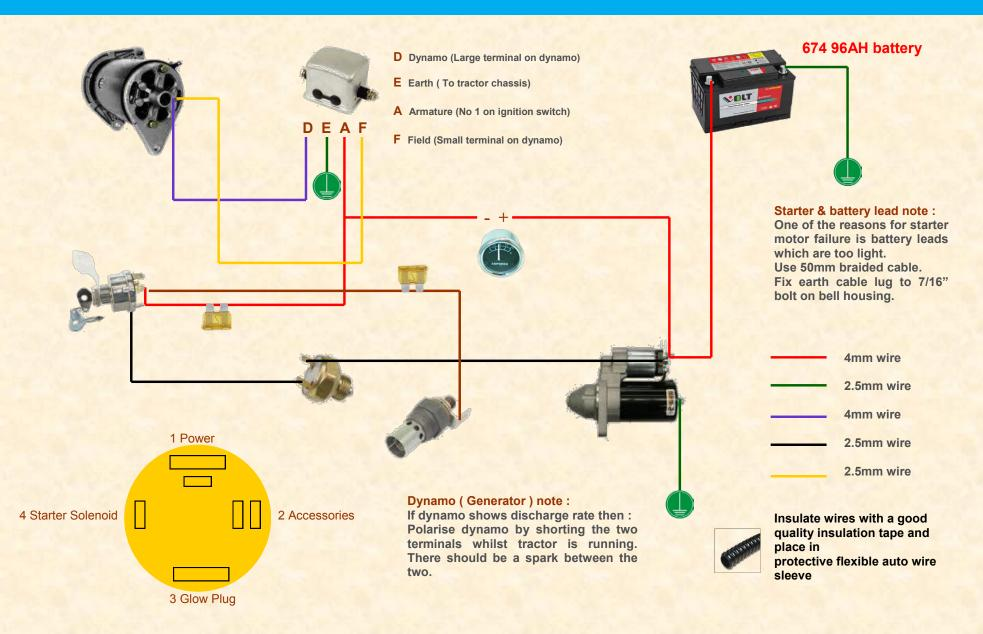
MASSEY FERGUSON 35/135 TRACTOR WIRING DIAGRAM

www.qtponline.com

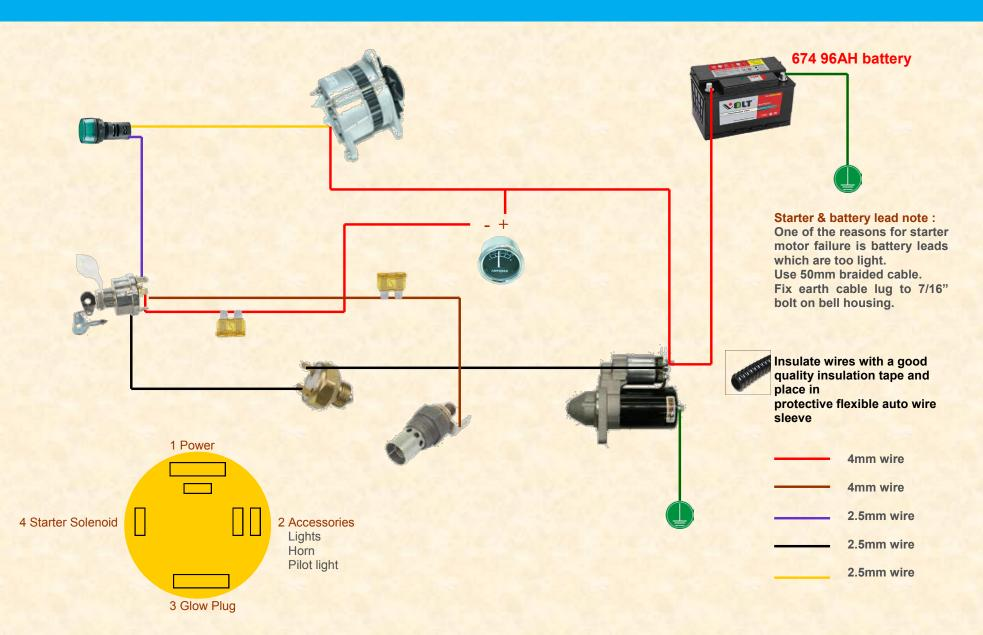
Email info@qtponline.com Telephone 00 353 44 934 1638



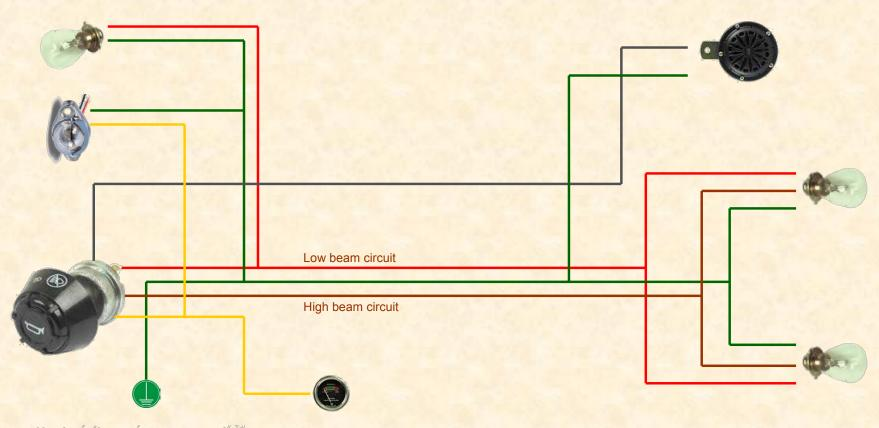
MASSEY FERGUSON 35 WIRING DIAGRAM DIESEL 3 CYLINDER WITH DYNAMO (GENERATOR)



MASSEY FERGUSON 35 WIRING DIAGRAM DIESEL 3 CYLINDER WITH ALTERNATOR



MASSEY FERGUSON 35 WIRING DIAGRAM LIGHTS & HOOTER CIRCUITS



Electrical Connections are as follows:

The terminals are labelled with DIN72552 numbers

- 30 = Power in (From ignition switch accessory terminal no 2)
- 49 = Power to hooter (Horn) _
- 57 / 58 = Power to park lights, dashboard panel & no plate lights
- 56A = Headlights high beam
- 56B = Headlights low beam

MASSEY FERGUSON 135 INDICATORS

